SAP Performance Assessment

SAP R/3 Performance Optimization – Findings & Recommendations

by OZSoft Consulting Corp.

January-1st, 2010

V1.0



Objectives

- Conduct top-down assessment of the R/3 Production system performance
- Identify Short-term "Get the house in order" action items to improve performance
- Establish Medium-term plan to improve performance management process

Content

Top-down Assessment

Reviewed performance reports from SAP CCMS,
 Application analysis, and long-term trending reports

Short term Optimization Project Goals

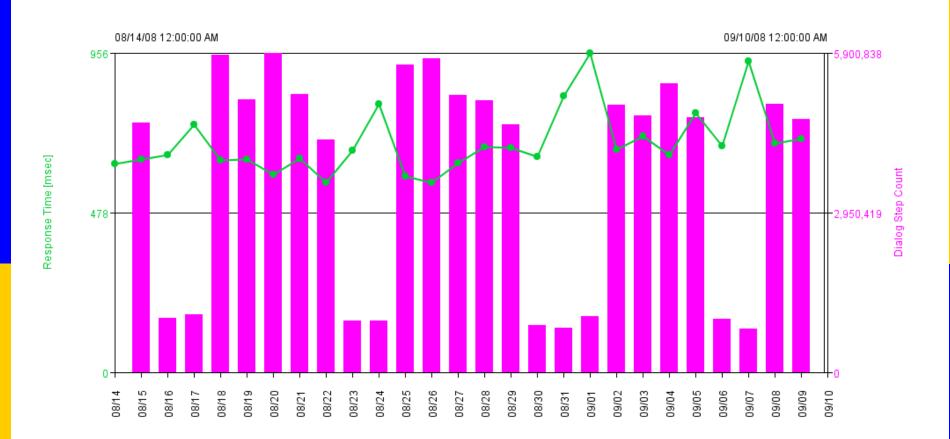
- Initial findings presented and prioritized top recommendations in the following areas:
 - SAP memory management,
 - Workload redistribution
 - App server consolidation/rebalancing,

Next Step Recommendations

- System resources
- Performance management processes & tools (IT-Conductor and/or SAP Management Pack for SCOM)



Overall Performance by IT-Conductor

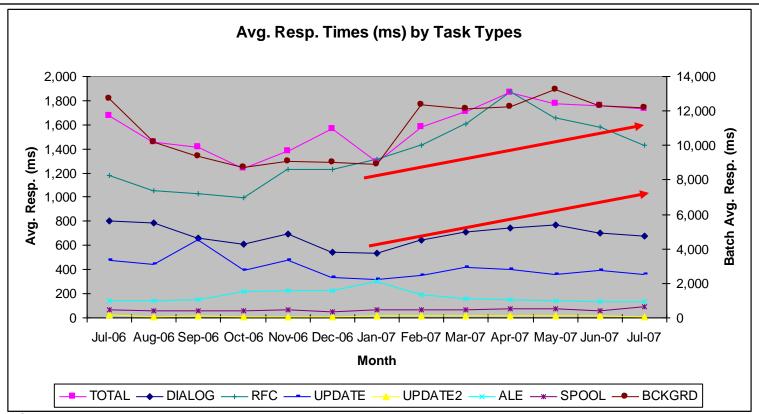


Dialog Response Times within Baseline threshold

Overall Performance by IT-Conductor



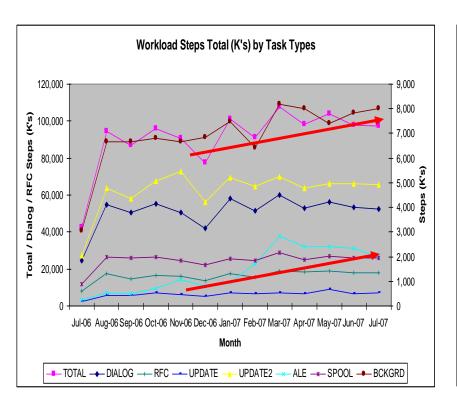
Response Time Trends

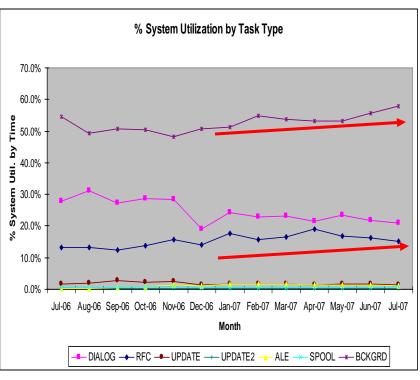


- Since Dec-06:
 - 20-25% increase in average response times for Total, Batch, Dialog and RFC
- Response time impacts are correlating to increasing Batch and RFC/ALE Workload
- Recommendation:
 - Isolate Batch to separate application servers
 - Isolate RFC/ALE to separate application servers



Workload Trends

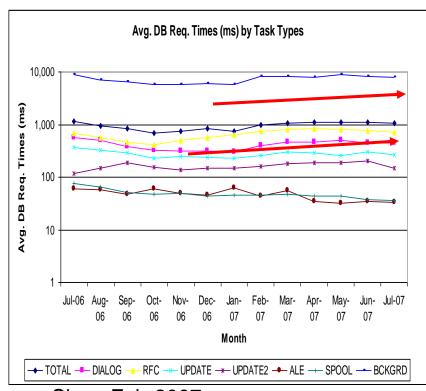


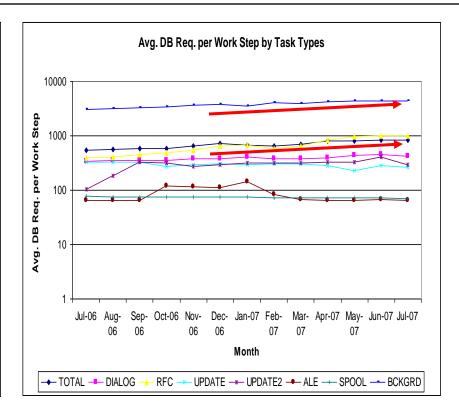


- **Batch** is more than 55% of Total system utilization and trending higher
- RFC and ALE is more than 15% of Total system utilization and trending higher
- Dialog is about 20% of Total system utilization and is stable
- Response time impacts are correlating to increasing Batch and RFC/ALE Workload



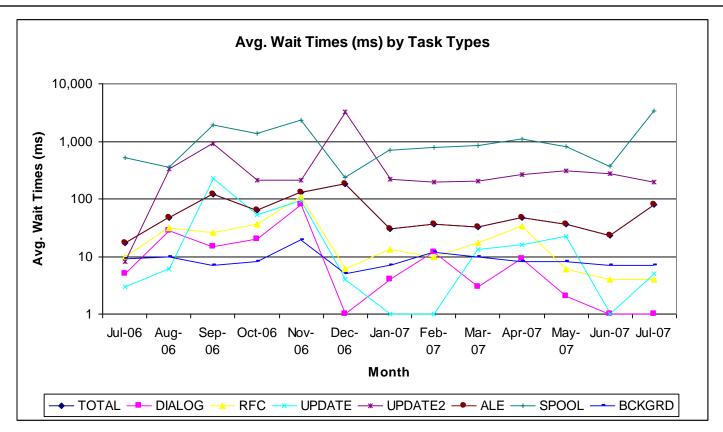
DB Request Trends





- Since Feb-2007:
 - The average DB request times and associated requests per work step has been trending higher about 15-20% for Batch, Dialog and RFC
- Response time impacts are correlating to increasing DB Workload
- Recommendation:
 - Remove all Batch Input (BDC's) and RFC from the Central Instance server to free resources to service DB requests
 - Increase IO-subsystem's performance, and/or analyze tables/indices with high req. times

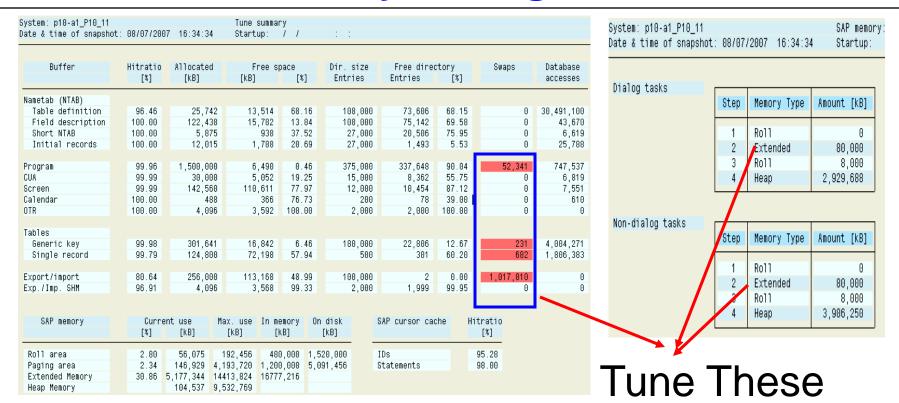
Wait Time Trends



- Wait times are relatively high for RFC, ALE, SPOOL, UPDATE and UPDATE2 in comparison with DIALOG and BATCH
- Recommendation:
 - Isolate RFC & ALE workloads to separate application servers
 - Increase UPDATE and UPDATE2 processes on each application server



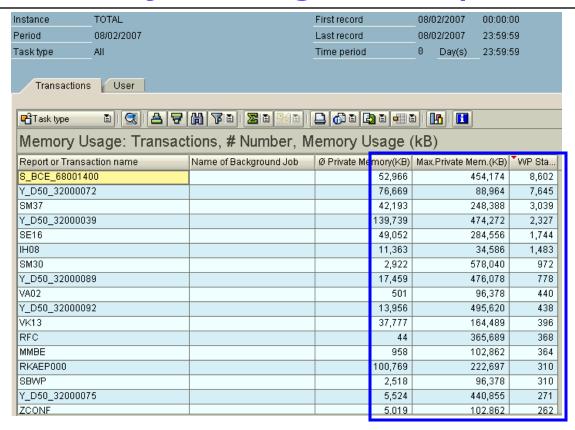
Memory Management



Recommendation:

- Increase Program Buffer (PXA) to 3GB to reduce program swap and load times
- Increase Generic Key Table buffer and directory entries. Double the current value
- Increase Single record buffer and directory entries. Double the current value
- Increase the Export/import buffer and directory entries. Double the current value
- Increase the ztta/roll_extension for both dialog and non-dialog tasks to allow >1GB
 processing without going to PRIV mode (Heap private memory), which should allow faster
 and more efficient dispatching and context switching.

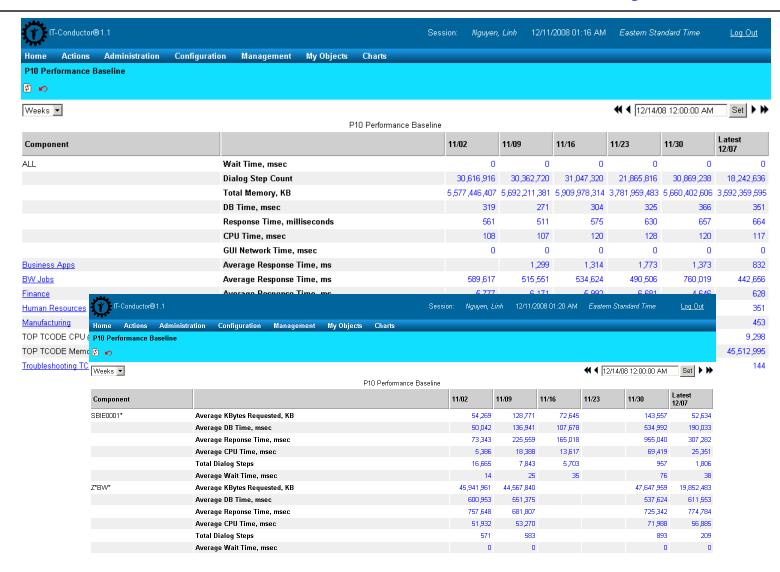
Memory Management (Cont'd)



- Too many process restarts due to PRIV mode processing in private Heap memory
- Recommendation:
 - Increase the ztta/roll_extension for both dialog and non-dialog tasks to allow 1GB processing without going to PRIV mode (Heap – private memory), which should allow faster and more efficient dispatching and context switching.



Real-time Performance Baseline by IT-Conductor



Real-time Performance Baseline by IT-Conductor



 Thresholds on critical business transactions or groups of transactions provide realtime reports and alerts, as well as troubleshooting via drill-down and timeframe comparisons

Recommendations Summary

Short-term goals:

- Re-align application servers into 3 types:
 - Dialog (3 servers)
 - RFC/ALE (2 servers)
 - Batch (4 servers)
- Remove RFC/ALE workload from the Central Instance
- Tune application server memory management
 - Reduce buffer swaps
 - Increase roll_extension to reduce PRIV modes

Intermediate goals:

- Monitor SAP network response times
- Monitor DB accesses & IO-subsystem to identify opportunities for reducing sequential service times
- Implement Application group transactional performance monitoring
- Load test frequently for existing and new workloads
- Custom Z* Application Tuning



Processes to Achieve the Grand Performance Plan

Process Services	Assess	Plan	Deploy	Maintain		
Performance Assessment	Rapid assessment & recommendations to "Get the House in Order"					
TestFactory [™] Consulting	Load Testing in "Promote to Production" Path					
24x7Consult SM Performance Taskforce	24x7 Remote consulting to continually manage Performance					
IT-Conductor™ Service Level Management	World class IT Process Automation to facilitate SAP Performance Level Reporting for Tuning support					